



Latibex: Euro-denominated market for Latin American stocks

October 2020



Latibex: Euro-denominated market for Latin American stocks

Market authorized h	v the Snanish Govern	ant and onerated	hy RMF (Role:	as y Mercados Españoles)
IVIAI NEL AULITOTIZEU D	A rue abanian govern	icht and operated	DA DIAIF (DOI26	as y ivici cados Espandicies

What is Latibex?

The only **euro-denominated** market for Latin American stocks

Same voting and economic **rights** that local inverstors

Liquidity supplemented by a market specialist or *market maker*

Ideal access for european investors to great companies already listed on local exchanges

Trading: SIBE SMART, spanish electronic trading system

How does it work?

Trading hours: 11:30 - 17:30h

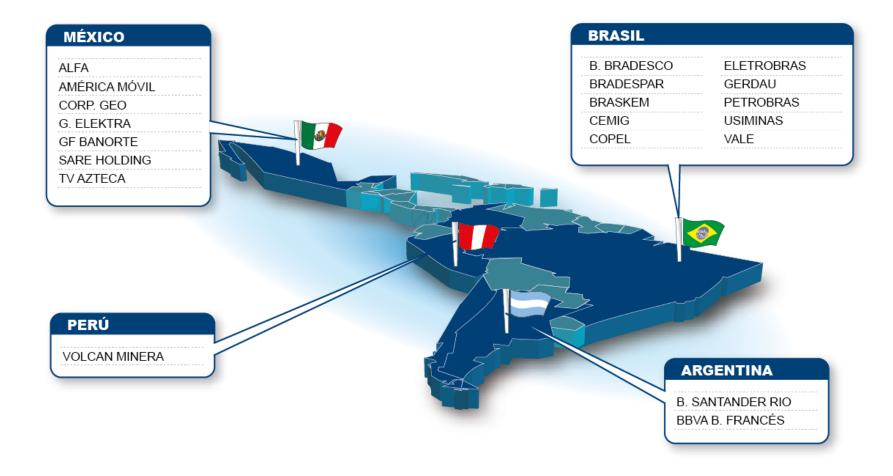
Brokers: All members of the Spanish Stock Exhange. Members of Lantin American markets can also operate

Settlement: Book-entries settlement in (D+2), just as Spanish stocks













MARKET MAKERS

Access to the liquidity of the local market facilitating constant bid and ask prices











LARGEST COMPANIES LIST ON THE SPANISH STOCK EXCHANGE AND LATIBEX

#	COMPANY	MARKET CAP.
1	INDUSTRIA DE DISEÑO TEXTIL, SA "INDITEX"	85,178.10
2	IBERDROLA, S.A.	71,946.19
3	PETROBRAS (VLATIBEX	48,895.23
4	VALE RIO VATIBEX	42,704.03
5	BANCO SANTANDER, S.A.	39,251.99
6	AMERICAMOVIL VATIBEX	28,228.84
7	AMADEUS IT GROUP, S.A.	27,318.27
8	ENDESA, SOCIEDAD ANONIMA	25,653.56
9	CELLNEX	24,384.10
10	BANCO BILBAO VIZCAYA ARGENTARIA, S.A.	23,410.95
11	AENA, S.M.E., S.A.	21,630.00
12	TELEFONICA, S.A.	19,065.15
13	NATURGY ENERGY GROUP, S.A.	18,665.07
14	SIEMENS GAMESA	18,656.52
15	B.BRADESCO PLATIBEX	17,651.72
16	FERROVIAL, S.A.	17,488.46
17	GRIFOLS, S.A	14,914.11
18	CAIXABANK, S.A.	13,344.59
19	GF BANORTE PLATIBEX	13,090.89
20	REPSOL, S.A.	12,124.47

5 of the 20 largest companies listed on the Spanish Stock Market are listed on Latibex: Petrobras Vale América Móvil Banco Bradesco Grupo Financiero Banorte

(Source: BME, Oct 2020)







Advantages of Latibex







Simple and dynamic listing process

Listing Requirements



Company must be listed on the local market



Market capitalization exceeds **300 millions** of euros



Commitment to send the same financial and relevant facts that to local market at the same time and way





Marketing & Communication by BME

- Presentation of new companies before the financial community.
- Dissemination of market data: Web, press, radio, TV, Latibex blog, social networks (@Foro_Latibex)
- Training and information of retail investors: participation in retail forums such as courses and seminars.
- Morningstar: quantitative analysis of each company on the web
- Latibex Forum: panels open to the public and individual meetings with European institutional investors







Panels open to the public and individual meetings with European institutional investors.

The last edition of the forum brought together about 50 companies and more than 300 investors, intermediaries and analysts.

Important representation of Latin American companies (G.F. Inbursa, Grupo Sura, Grupo Lala, Grupo Salinas, Grupo Traxion, Neoenergia, Petrobras & Quálitas Controladora).

Since its creation, in 1999, the Forum has brought more than 300 companies and 1,000 investors, holding more than 8,000 one-on-one meetings.









MARKET INDICATORS

LATIBEX market indicatos:

Joint-Venture with FTSE Internacional. Weighted by market capitalization and free float:







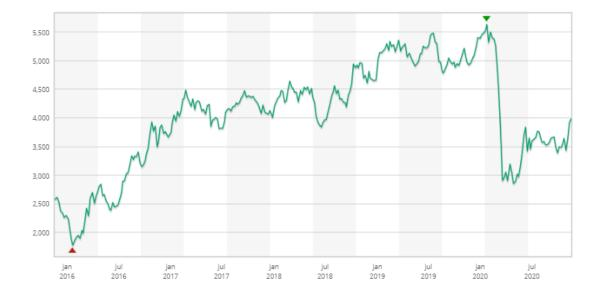




FTSE Latibex Top Index

Cod.	Valor		# U. Contr.	Cierre €	Capitalización €	% Ponderació
Sym.	Company		# Units	Closing €	Capitalisation €	% Weighting
XGGB	GERDAU PREF		949.959.783	3,3400	3.172.865.675,2200	12,06
XNOR	GF BANORTE		661.197.499	4,5400	3.001.836.645,4600	11,41
XBBDC	B.BRADESCO		684.644.218	3,9400	2.697.498.218,9200	10,25
XVALO	VALE RIO ORD		246.262.334	10,4400	2.570.978.766,9600	9,77
XPBRA	PETROBRAS PR		670.380.797	3,7200	2.493.816.564,8400	9,48
XELTO	ELETROBRAS		463.983.335	5,1000	2.366.315.008,5000	8,99
XAMXL	AMERICAMOVIL		3.300.336.233	0,6050	1.996.703.420,9650	7,59
XEKT	ELEKTRA		36.428.240	51,5000	1.876.054.360,0000	7,13
XCMIG	CEMIG		970.639.020	1,9000	1.844.214.138,0000	7,01
XALFA	ALFA		2.987.826.612	0,6000	1.792.695.967,2000	6,81
XCOP	COPEL		101.613.193	10,9000	1.107.583.803,7000	4,21
XBRK	BRASKEM		190.052.446	3,7600	714.597.196,9600	2,72
XUSI	USIMINAS		375.108.921	1,7800	667.693.879,3800	2,54
XTZA	TV AZTECA		756.300.137	0,0120	9.075.601,6440	0,03
			12.394.732.768			100,00
Oleme E7	OF Latthew Ton .	2 200 2	O-nitelli-		20 244 222 247 7422 6	

Cierre FTSE Latibex Top : 3.998,2 Capitalización : 26.311.929.247,7490 €



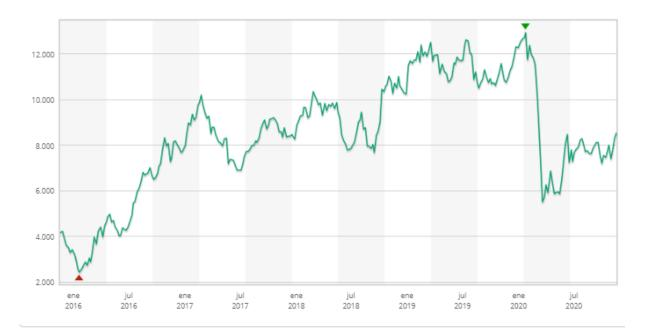




FTSE Latibex Brasil Index

Cod. Sym.	Valor Company	# U. Contr. # Units	Cierre € Closing €	Capitalización € Capitalisation €	% Ponderació % Weighting
XGGB	GERDAU PREF	226.586.064	3,3400	756.797.453,7600	14,87
XVALO	VALE RIO ORD	66.834.219	10,4400	697.749.246,3600	13,71
XUSI	USIMINAS	375.108.921	1,7800	667.693.879,3800	13,12
XBBDC	B.BRADESCO	161.034.127	3,9400	634.474.460,3800	12,47
XPBRA	PETROBRAS PR	169.808.422	3,7200	631.687.329,8400	12,41
XELTO	ELETROBRAS	105.563.791	5,1000	538.375.334,1000	10,58
XCMIG	CEMIG	258.755.691	1,9000	491.635.812,9000	9,66
XCOP	COPEL	34.932.018	10,9000	380.758.996,2000	7,48
XBRK	BRASKEM	77.197.830	3,7600	290.263.840,8000	5,70
		1.475.821.083			100,00

Cierre FTSE Latibex Brasil: Capitalización: 8.523,6 5.089.436.353,7200 €







Latibex: Euro-denominated market for Latin American Stocks



Más información a su disposición:

www.latibex.com

Twitter: @Foro_Latibex
infolatibex@grupobme.es